

Transportation Industry Job Demand and Skills Data and Implications for Workforce Development

Transportation Learning Center
April 8, 2015

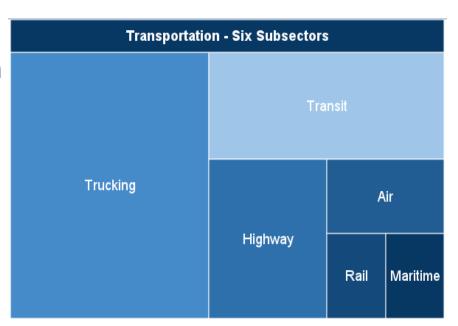
This draft information is confidential and not for public viewing, dissemination or distribution.

The work reported herein was supported with funding from the Department of Transportation through a contract under the Advancing Career and Technical Education in State and Local Career Pathways Systems project, Contract Number (ED-VAE-12-C-0068) as administered by the Office of Career, Technical, and Adult Education, U.S. Department of Education. However, the contents do not necessarily represent the positions or policies of the Department of Transportation or the Office of Career, Technical, and Adult Education or the U.S. Department of Education and you should not assume endorsement by the Federal Government.



Six Transportation Subsectors

- Trucking Transportation
- Transit and Ground Passenger Transportation
- Air Transportation
- Highway Construction and Maintenance
- Rail Transportation
- Maritime Transportation





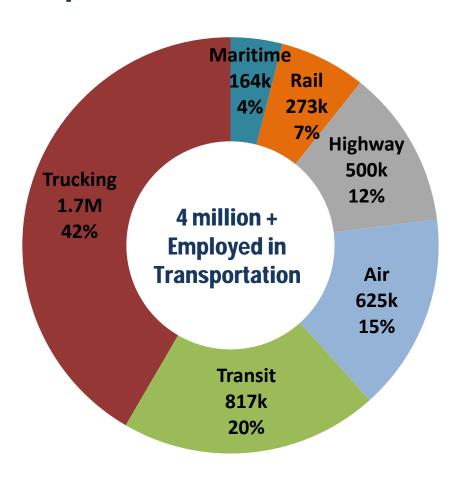
Data Analysis

- Current industry employment and demographics
- Projected industry and occupational job openings
 - Net job growth
 - Separations (retirement, turnover, and other exits)
- Job openings by career area
- Top occupations by long-term projections and recent online job postings
- Wage and entry requirements of high-demand jobs
- Geographic "hot spots"
- Labor supply from educational programs



Transportation Overview (A)

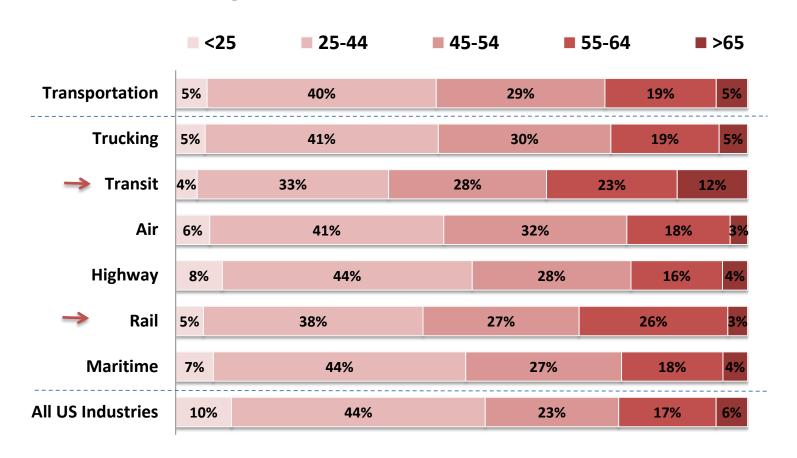
Trucking and Transit take up the largest share of transportation's 4 million workers.





Transportation Overview (B)

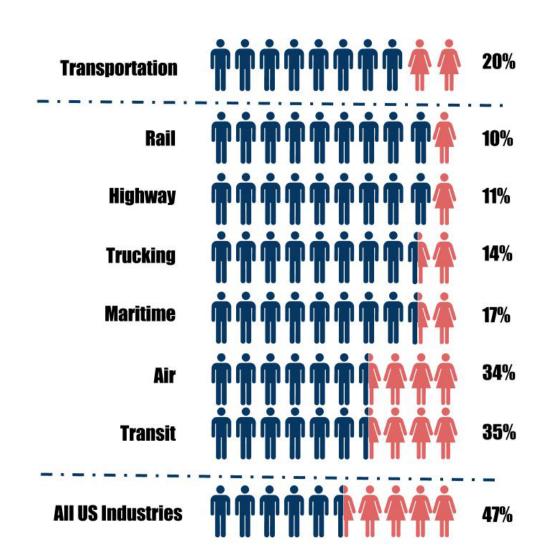
55% of transportation workforce is 45+, 9% more than national average. Transit and Rail have the highest % of older workers.





Transportation Overview (C)

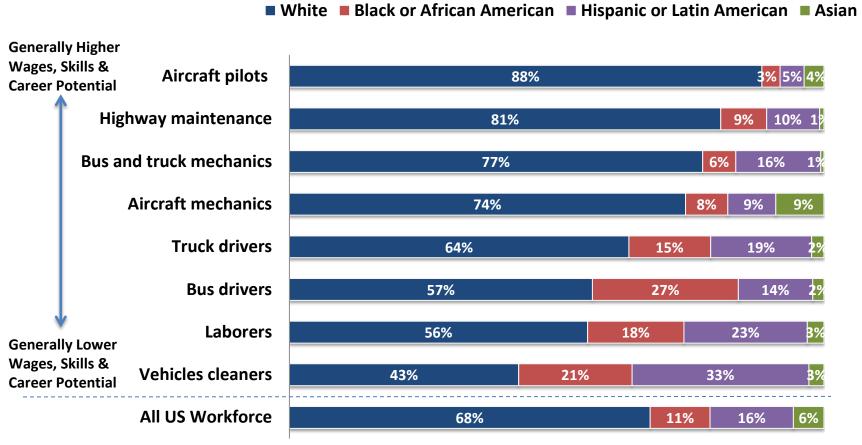
Women are highly under-represented in transportation, particularly Highway, Rail, Trucking and Maritime





Transportation Overview (D)

African-Americans and Hispanics <u>underrepresented</u> in higher paid and skilled transportation jobs





Transportation Overview (E)

Growth and separations will generate 4.6 million total job openings in ten years, 1.2 times the current workforce

2012-22 Projections

2014

Actual Employment

4 Million

Growth 0.4 M

Separations

4.2 Million

2012-22 Total Projected Job Openings:

4.6 Million

or

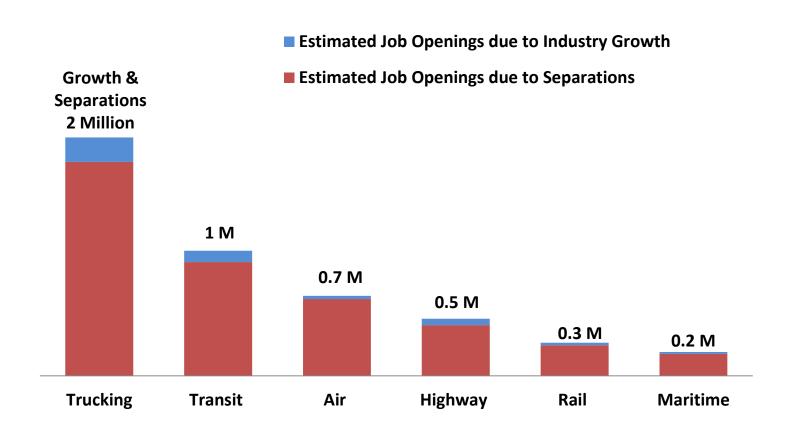
1.2 x 2014

Employment



Transportation Overview (F)

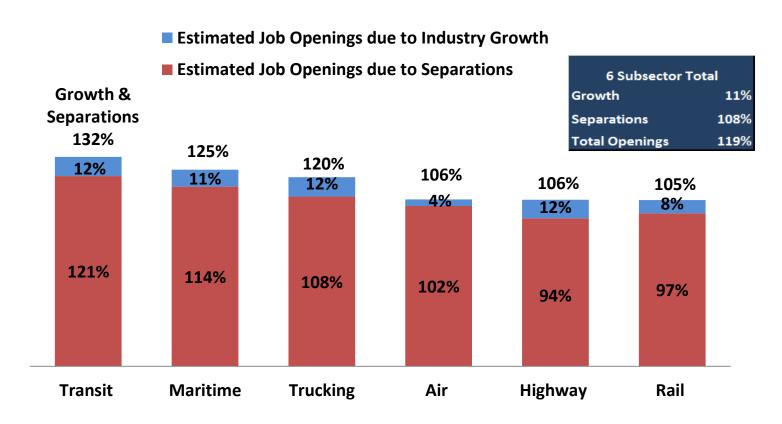
Trucking and Transit will generate the most projected job openings





Transportation Overview (G)

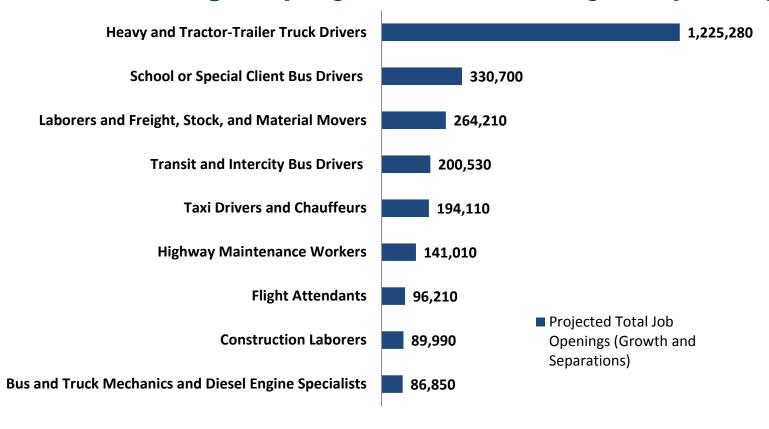
Across the six modes, growth and separations together will create hiring needs 1 to 1.3 times the current workforce size





Transportation Overview (H)

Heavy Truck Drivers, Bus Drivers, Laborers, Taxi Drivers and Highway Maintenance Workers will have the largest projected 2012-22 job openings






Transportation Overview (I)

Future transportation job openings will be concentrated in frontline operations and maintenance (92% total)

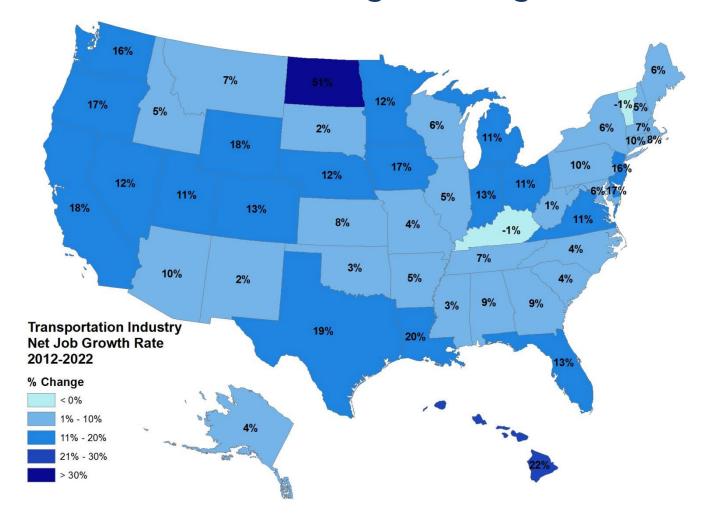
2012-2022 Transportation Job Openings





Transportation Overview (J)

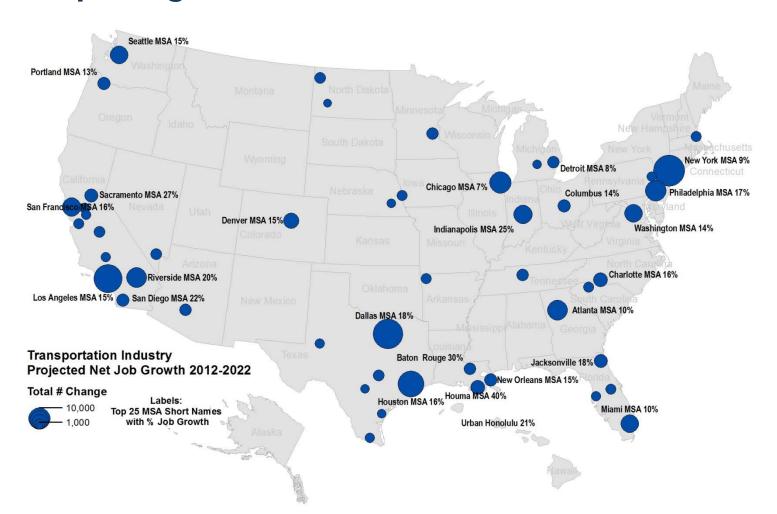
Net transportation job growth in all but two states; North Dakota - highest % growth





Transportation Overview (K)

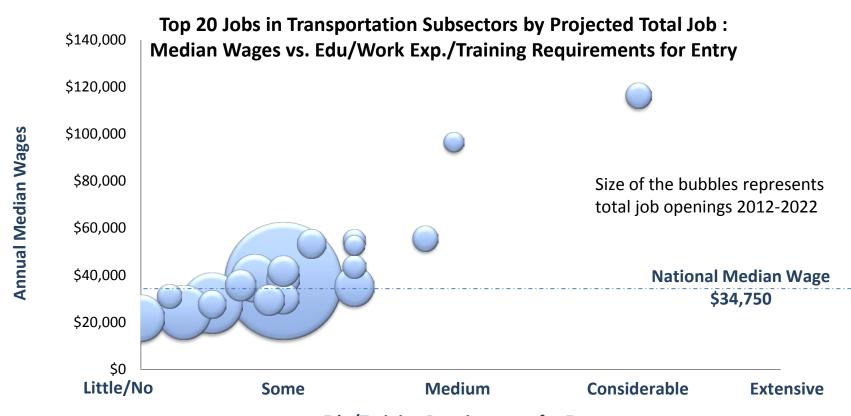
Highest number of projected transportation job openings in NYC, Dallas, LA, and Houston





Transportation Overview (L)

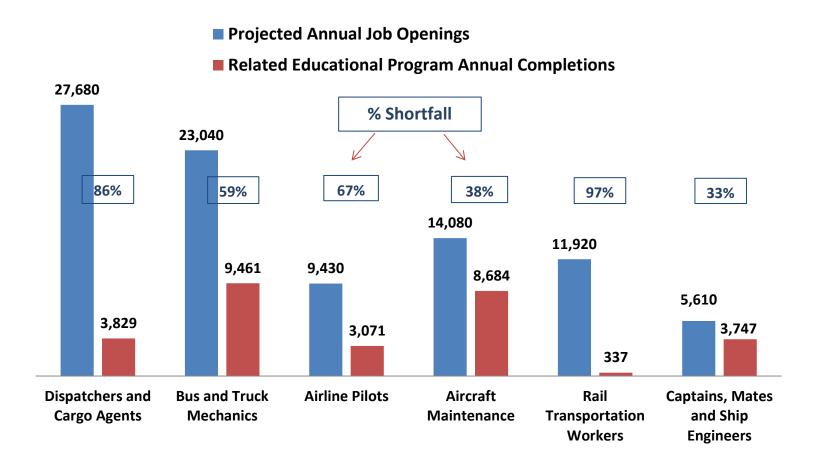
Many high-demand transportation jobs offer above national median wages and career pathways/ladders potentials





Transportation Overview (M)

Projected annual job openings are 68% larger than annual completions of related educational programs across selected transportation job groups



See the full detail in the Transportation, Distribution and Logistics Competency Model www.CareerOneStop.org/CompetencyModel

Transportation, Distribution, and Logistics Competency Model The competency model framework for Transportation, Distribution and Logistics was developed through a collaborative effort involving the Simpleyment and Transing Administration (STA), the U.S. Department of Transportation (COT), and leading inclusing and labor organizations. To ensure that the model reflects the knowledge and skills needed by today's Transportation, Distribution volvings, STA worked with DOT and industry stakeholders to update the original Model, Competed in February 2014, the updated model features a new Tier 5 providing background on specific transportation sectors and a reorganization of Tier 4, as well as several updated competency areas. For more information described the Summary of Change. **STRUE** **ASTRUE** *

